# **NOVAGOLD**

New Orleans Investment Conference

November 1-4, 2023



### **CAUTIONARY STATEMENTS**

#### REGARDING FORWARD-LOOKING STATEMENTS

This presentation includes certain "forward-looking information" and "forward-looking statements" (collectively "forward-looking statements") within the meaning of applicable securities legislation, including the United States Private Securities Litigation Reform Act of 1995. All statements, other than statements of historical fact, included herein, including, without limitation, statements regarding the permitting, potential development, exploration, construction and operation of Donlin Gold and statements relating to NOVAGOLD's future operating and financial performance and production estimates are forward-looking statements. Forward-looking statements are frequently, but not always, identified by words such as "expects", "anticipates", "believes", "intends", "estimates", "potential", "possible", "poised", and similar expressions, or statements that events, conditions, or results "will", "may", "could", "would" or "should" occur or be achieved. These forward-looking statements may also include statements regarding the exploration potential of Donlin Gold; NOVAGOLD's sustainability commitments; anticipated Donlin Gold mine life; perceived merit of properties; anticipated permitting timeframes; commencement of updated feasibility study; the 2023 and 2024 budgets; exploration and drilling results and budgets; mineral reserve and resource estimates; work programs; capital expenditures; timelines; strategic plans; benefits of the project; market prices for precious metals, including the potential performance of the price of gold; the potential of gold equities to outperform broader equities during current inflationary environment; whether the final \$75 million promissory note from the sale of Galore Creek will mature and be payable; potential shareholder returns; statements regarding the work program; anticipated benefits from the drill programs; or other statements that are not statements of fact. Forward-looking statements involve various risks and uncertainties. There can be no assurance that such statements will prove to be accurate, and actual results and future events could differ materially from those anticipated in such statements. Important factors that could cause actual results to differ materially from NOVAGOLD's expectations include the uncertainties involving unexpected cost increases, which could include significant increases in estimated capital and operating costs; the need for additional financing to explore and develop properties and availability of financing in the debt and capital markets; risks related to coronavirus ("COVID-19"); uncertainties involved in the interpretation of drilling results and geological tests and the estimation of reserves and resources; the need for continued cooperation with Barrick Gold Corporation ("Barrick Gold") for the continued exploration and development of the Donlin Gold property; the need for cooperation of government agencies and native groups in the development and operation of properties; risks of construction and mining projects such as accidents, equipment breakdowns, bad weather, non-compliance with environmental and permit requirements; unanticipated variation in geological structures, ore grades or recovery rates; the need to obtain permits and governmental approvals; fluctuations in metal prices and currency exchange rates; whether a positive construction decision will be made regarding Donlin Gold or Galore Creek; the timing and outcome of any legal challenges to Donlin Gold's permits and/or decisions to reconsider any permit under appeal; and other risks and uncertainties disclosed in NOVAGOLD's annual report filed on Form 10-K for the year-ended November 30, 2022, and subsequently in NOVAGOLD's quarterly reports filed on Form 10-Q, with the United States Securities and Exchange Commission ("SEC"), Canadian securities regulators, and in other NOVAGOLD reports and documents filed with applicable securities regulatory authorities from time to time. Copies of these filings may be obtained at no charge by visiting our Investor Relations website at www.novagold.com or the SEC's website at www.sec.gov or at www.sedarplus.ca. NOVAGOLD's forward-looking statements reflect the beliefs, opinions and projections of management on the date the statements are made. NOVAGOLD assumes no obligation to update the forward-looking statements of beliefs, opinions, projections, or other factors, should they change, except as required by law.

ALL DOLLAR AMOUNTS QUOTED IN THIS REPORT ARE IN U.S. CURRENCY UNLESS OTHERWISE NOTED.

Forward-looking statements are based on a number of material assumptions, including but not limited to the following, which could prove to be significantly incorrect: our ability to achieve production at any of our mineral exploration and development properties; estimated capital costs, operating costs, production and economic returns; estimated metal pricing, metallurgy, mineability, marketability and operating and capital costs, together with other assumptions underlying our resource and reserve estimates; our expected ability to develop adequate infrastructure and that the cost of doing so will be reasonable; assumptions that all necessary permits and governmental approvals will be obtained and the timing of such approvals; assumptions made in the interpretation of drill results, the geology, grade and continuity of our mineral deposits; our expectations regarding demand for equipment, skilled labor and services needed for exploration and development of mineral properties; and that our activities will not be adversely disrupted or impeded by development, operating or regulatory risks.

#### **CAUTIONARY NOTE CONCERNING RESERVE & RESOURCE ESTIMATES**

This presentation uses the terms "mineral resources", "measured mineral resources", "indicated mineral resources" and "inferred mineral resources". Mineral resources that are not mineral researces do not have demonstrated economic viability. You should not assume that all or any part of measured or indicated mineral resources will ever be converted into mineral reserves. Further, inferred mineral resources have a great amount of uncertainty as to their existence and as to whether they can be mined legally or economically. On October 31, 2018, the SEC adopted new mining disclosure rules ("S-K 1300") that are more closely aligned with current industry and global regulatory practices and standards, including National Instrument 43-101 – Standards of Disclosure for Mineral Projects ("NI 43-101"). NOVAGOLD has elected to comply with S-K 1300 beginning with its fiscal year ended November 30, 2021.

While S-K 1300 is more closely aligned with NI 43-101 than the prior SEC mining disclosure rules, there are some differences. Notably, unlike NI 43-101, S-K 1300 requires that resources be disclosed exclusive of mineral reserves, and that mineral resources and reserves be disclosed on the basis of our interest in them. NI 43-101 is a rule developed by the Canadian Securities Administrators, which established standards for all public disclosure an issuer makes of scientific and technical information concerning mineral projects. Unless otherwise indicated, all resource estimates contained in this presentation have been prepared in accordance with NI 43-101 and the CIM Definition Standards, as well as S-K 1300.

("S-K 1300 Technical Report") prepared by Wood, dated November 30, 2021.

Project	Qualified Person(s)	Most Recent Disclosure
Donlin Gold	Kirk Hanson, MBA, P.E.	"NI 43-101 Technical Report on the Donlin Gold Project,
	Michael Woloschuk, P.Eng.	Alaska, USA" ("2021 Technical Report") prepared by Wood Canada
	Henry Kim, P.Geo.	Limited ("Wood"), effective June 1, 2021.
	Wood Canada Limited	"S-K 1300 Technical Report Summary on the Donlin Gold project, Alaska USA

Paul Chilson, P.E., who is the Manager, Mine Engineering for NOVAGOLD and a "qualified person" under NI 43-101 and S-K 1300, has approved the scientific and technical information contained in this presentation.



### DONLIN GOLD: A TIER-ONE ASSET IN A WORLD-LEADING JURISDICTION

Generational asset with strong, investor-friendly attributes

### SIZE

**39Moz gold** contained in measured and indicated mineral resources'

### **JURISDICTION**

Alaska is a worldleading mining jurisdiction<sup>4</sup> with a well-established tradition of responsible mining

### GRADE

**2.24 g/t Au**<sup>2</sup>, more than double the world average grade<sup>3</sup>

### **PARTNERSHIPS**

**Longstanding partnerships** with Alaska Native Corporations and Barrick Gold

### **EXPLORATION POTENTIAL**

Endowment is contained within three kilometers of an eight- kilometer- long mineralized trend, which itself is located **on less than 5%** of Donlin Gold's land position



#### **NOVAGOLD**

#### ADVANCING THE DONLIN GOLD PROJECT UP THE VALUE CHAIN

Unlocking value from a pure play on what we and many of our largest shareholders regard as the most exciting development project in the gold industry globally

#### Successful strategic repositioning as a pure gold play

- 2012: Spin-out of 100%-owned Ambler project to form NovaCopper (now Trilogy Metals¹ – C\$99M² market cap)
- 2018: Monetization of Galore Creek with 2018 sale of 50%-interest to Newmont Corp. for up to \$275M³

#### Our focus: maximizing shareholder value

- No financing since early 2012
- 14-year history of building value with an unwavering focus on stakeholder wealth creation; technical excellence; environmental stewardship; and social responsibility

### Culture of mutual respect between NOVAGOLD, Donlin Gold and local stakeholders

- Well-established partnership with Native Corporations
- Resource development for future benefit of all stakeholders
- Employment, scholarships, workforce development and environmental and infrastructure development



#### **DONLIN GOLD**

# ALASKA: WORLD-LEADING MINING JURISDICTION

- 2nd largest gold-producing state in the U.S.<sup>1</sup>
- Well-defined state permitting process
- \$4.5B value of non-fuel mineral production in Alaska (6<sup>th</sup> highest in U.S.)<sup>2</sup>
- \$2.6B allotted to Alaska from U.S. infrastructure bill one year after its passage<sup>3</sup>
- \$1.0 billion in wages for careers in mining⁴



<u>see endnotes for this slide in Appendix</u>

### ALASKA NATIVE CORPORATION PARTNERSHIPS ELEVATE THE PROJECT

Donlin Gold is situated on private land designated for mining activities five decades ago and holds life-of-mine agreements with Alaska Native Corporations Calista and TKC

Resource development companies were invited to explore and develop the land owned by Native Corporations, Calista and TKC, who hold life of mine agreements with Donlin Gold.

As landowners, Calista and TKC are committed to developing a mining operation consistent with the Elders' vision of responsible development that creates jobs and economic benefits while safeguarding the environment and culture.

#### **Calista Corporation**

The Donlin Gold Project is important to Calista because of the potential it has not only for Calista and our Shareholders but for the communities in our region. We need to provide hope for our young people. The jobs Donlin will provide at the project site and other locations will greatly help provide that hope. We are actively participating in the development of this project to ensure responsible development. Calista's priority is subsistence because it's an economy we've had for millennia, that we still rely on today and we will rely on into the future. Subsistence activities and the cash economy are interdependent now, and Donlin will help Calista Shareholders greatly in that respect. We saw it in the exploration phase when many of our Shareholders worked at the project site and used their wages to help their families acquire new boats and fishing nets."



Andrew Guy President & CEO

- Andrew Guy, President & CEO

## The



Andrea Gusty
President & CFO

### The Kuskokwim Corporation (TKC)

The Kuskokwim Corporation, TKC, has been involved every step of the way, in not only inviting Donlin Gold onto our land, but also in writing the permits, in environmental oversight, and really ensuring that this is the best possible project on our land to provide those opportunities for our shareholders, and so we have been very focused on this partnership between Donlin Gold and its partners, Barrick Gold and NOVAGOLD, Calista Corporation and the Kuskokwim Corporation, we're all working very closely hand-in-hand."

- Andrea Gusty, President & CEO



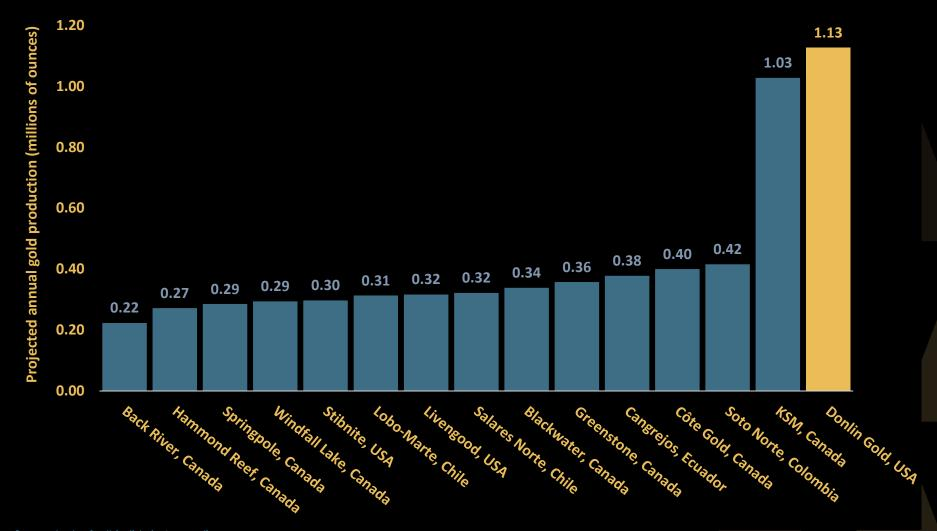
### ESG PERFORMANCE (Fiscal Year 2022)

Committed to Responsible and Economic Development in Alaska's Y-K Region



### POSITIONED TO BECOME A MILLION-OUNCE GOLD PRODUCER

Anticipated to be one of the highest gold producers in the Americas



**Donlin Gold's** 27-year mine life 1.13 Moz/yr 0.50<sub>Moz/yr<sup>2</sup></sub>

Select gold-focused development projects in the Americas

<u>See endnotes for this slide in Appendix</u> <u>\*See Mineral Reserves & Mineral Resources table</u>

## DOUBLE THE GLOBAL AVERAGE GOLD GRADE

Among the world's highest-grade known open-pit gold deposits

2.24 g/t

1.04 g/t

 While global average gold grades are declining,
 Donlin Gold's grade provides resilience through commodity price cycles

Global average grade<sup>1</sup>

Donlin Gold average grade<sup>2</sup>

### THE NEXT BIG GOLD DISCOVERY COULD BE AT DONLIN GOLD

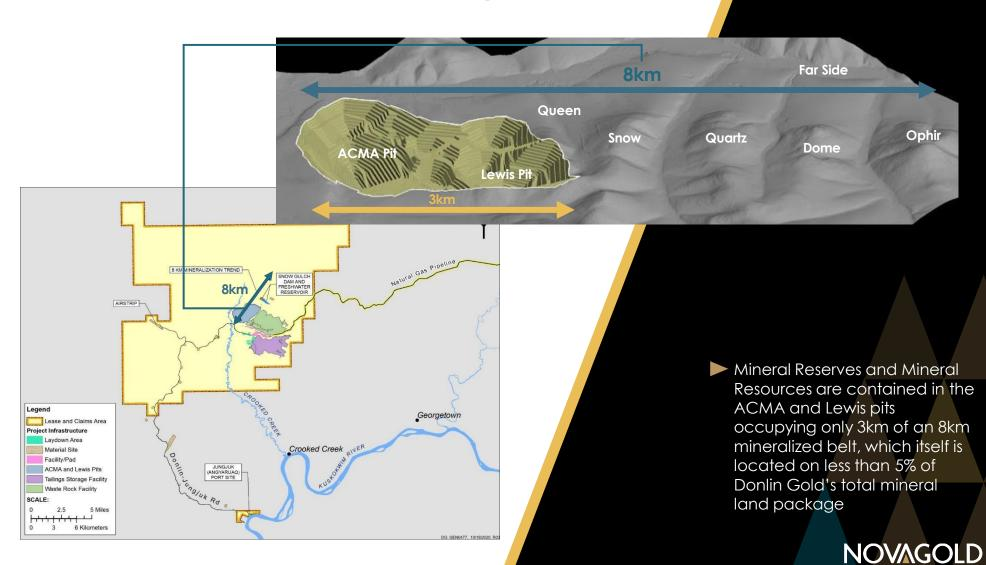
Significant potential to expand current resource at depth and along strike

- From 2006 to 2011, M&I resources increased
   135% (16.6Moz¹ to
   39.0Moz² on 100% basis)
- Gold resource defined with approximately 1,400 drillholes totaling more than 339,000 meters
- Inferred mineral resource: 6Moz of gold (92M tonnes grading 2.02 g/t Au) mainly inside the reserve pit<sup>3</sup>

See endnotes for this slide in Appendix

\*See Mineral Reserves & Mineral

Resources table



### THIRD QUARTER ACTIVITIES

2023 field program successfully completed in July

#### Donlin Gold 2023 field program

- Completion of comprehensive fieldwork and geotechnical drilling required for the Alaska Dam Safety certification applications
- Fieldwork to further define groundwater at the site, including 1,279 m of hydrogeologic drilling with instrumentation and pump tests – essential information for mine planning and design
- Lyman family's historic placer site stream restoration stream and pond habitat creation advanced and final work including anticipated aquatic life access and use planned for the 2024 field season
- The trade-off studies and extensive analysis on project assumptions, inputs, and design components for optimization are informing the next steps in taking the project further up the value chain





### THIRD QUARTER ACTIVITIES

Considerable outreach and engagement activities throughout the Y-K region and Alaska

#### **Community Engagement and investments**

- In collaboration with Calista and TKC, Donlin Gold achieved the following milestones in areas spanning education, health and safety, cultural traditions, and environmental initiatives:
  - Added a new community liaison representative bringing the total to six team members
  - Participated and provided support to the annual "In It For The Long Haul" waste backhaul program for the sixth year in a row
  - Supported Alaska EXCEL, a non-profit organization providing supplemental education for rural youth/young adults
  - Finalized Shared Values Statements with three villages from the Y-K region for a total of 14



### PERMITTING UPDATE

Key federal permits for the project received and state permitting is well-advanced

#### Federal Permitting Completed

- √ Final Environmental Impact Statement (EIS)\*
- ✓ Joint Record of Decision (ROD) by the Army Corps of Engineers and Bureau of Land Management\*
- ✓ Section 10/404 (wetlands) and BLM Offer to Lease for pipeline\*
- Pipeline and Hazardous Materials Safety
   Administration

#### State Permitting Pending

Dam safety (multi-year commitment)

Preparing preliminary design packages using field data for submittal as next step in State approval process

State	Permitting	Completed
./	Air Quality	

- / Air Quality
- ✓ Alaska Pollutant Discharge Elimination System
- ✓ Clean Water Act Section 401 Certification\*
- ✓ Reclamation Plan
- √ Title 16 Fish Habitat
- ✓ Waste Management
- ✓ Pipeline Right-of-Way\*
- ✓ Land leases, easements, and land use (non-pipeline)
- ✓ Water Rights\*
- Public Right-of-Way re-locations in mine area and along access road



<sup>\*</sup>Under appeal

### THIRD QUARTER ACTIVITIES

Providing support in permitting process and efficient issuance of remaining State level permits

#### State permitting and litigation activities

- Air quality permit was reissued
- The second of the two Right-of-Way permit appeals was denied in Alaska Superior Court and not further appealed. First appeal by Earthjustice (denied by Superior Court) was appealed to the Alaska Supreme Court – briefing process is underway
- Alaska Pollutant Discharge Elimination System permit was extended expected to be re-issued in 2024
- The Alaska Water Rights permits were upheld in Alaska Superior Court
- The Alaska Department of Environmental Conservation Commissioner upheld the Clean Water Act Section 401 certification of the U.S. Army Corps of Engineers permit

#### Federal litigation activities

- The State of Alaska was granted intervenor status along with Donlin Gold and Calista with respect to the Federal litigation on the Donlin Gold Joint Record of Decision and 404 permit
- Donlin Gold will continue to support the agencies in defending their thorough and diligent permitting process



### THIRD QUARTER ACTIVITIES

Continuing collaborative engagement with Native Alaskan Partners and State/Federal officials

#### Federal & State Bipartisan Outreach Campaign

- Calista, the village of Crooked Creek and Donlin Gold emphasized the project's importance to the region and comprehensive process undertaken during key meetings:
  - State officials and Alaska District of the U.S.
     Army Corps of Engineers
  - Representatives from the Biden Administration in Washington, D.C., including senior leadership from the U.S. Department of the Interior



### STEWARDING A ROBUST TREASURY

Cash and Term Deposit Balance

\$130 Million

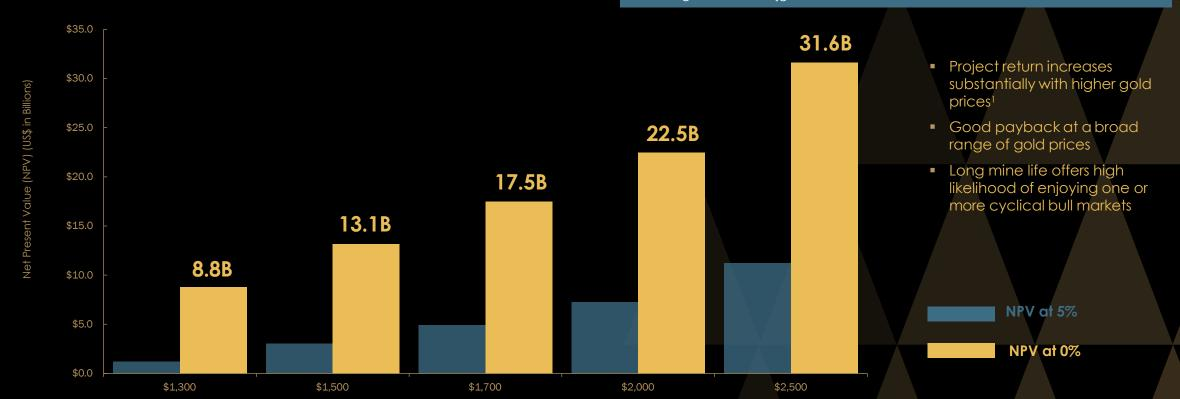
August 31, 2023<sup>1</sup>

2023 Forecast Spending <sup>2</sup>	
Donlin Gold project expenditures	\$18M
Corporate G&A	\$13м
Working capital and other items	\$1M
Total	\$32m

### **EXTRAORDINARY LEVERAGE TO GOLD** IN A PLACE THAT YOU CAN KEEP IT

Gold will emerge as the asset class with the most potential this decade, no matter the financial or geopolitical backdrop.

- "The Upcoming Gold Bull Market: How High Will Gold Prices Go?" Goehring & Rozencwaig - 08/31/2023

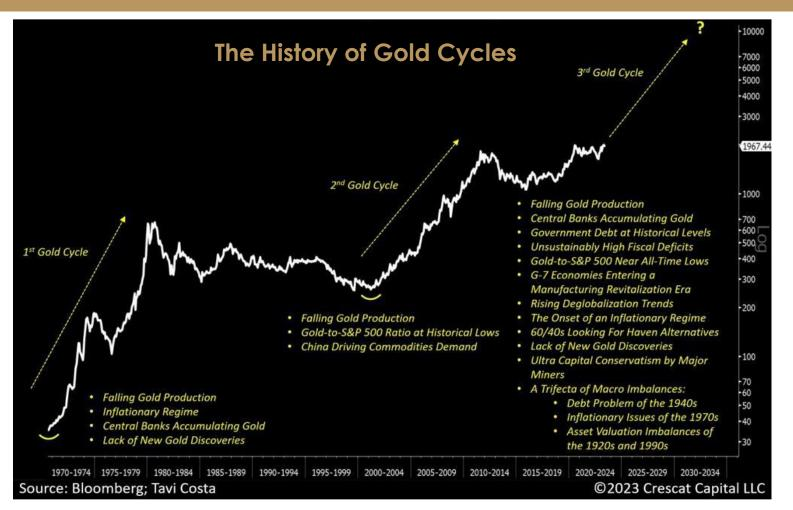


Operating and capital costs per 2021 Technical Report and S-K 1300 Technical Report not adjusted for inflation See endnote for this slide in Appendix

"If you take a look at a long-term price chart of gold, you'll see against the dollar that gold is consolidating and coiling for the next up-leg in the bull market — the one that will take it convincingly past \$2,000 and to the higher equilibrium range that I see in dollar terms."

- NOVAGOLD Chairman

Dr. Thomas Kaplan on the potential of a new gold equilibrium – 03/09/2023

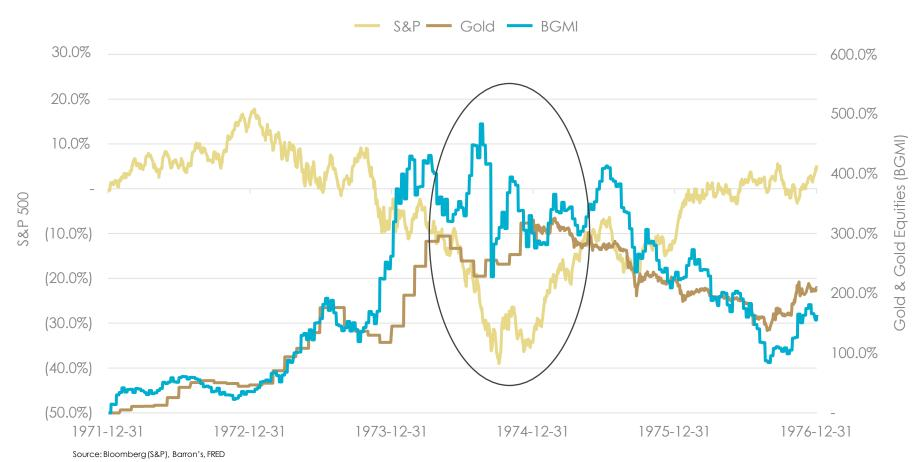




#### GOLD

## GOLD EQUITIES IN INFLATIONARY TIMES (1971-1976)

Historically, inflationary recessions have triggered a rotation out of broader equity markets while gold equities outperformed

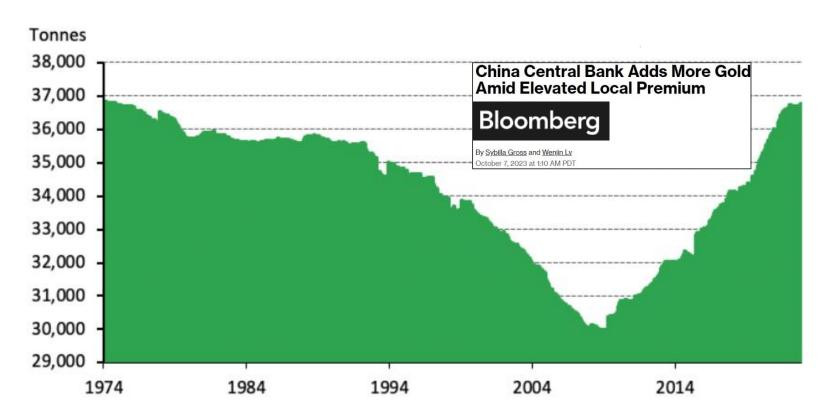


- Between 1971 & 1974, inflation increased from 3% to 11%
- In the same time frame:
  - Gold increased by ~225%
  - Gold equities (BGMI) surged over 480%
  - The S&P declined 26%
- Between 2020 & 2022, inflation increased from 0.2% to 8.6%
- The dollar had an average inflation rate of 5.26% per year between 2020 and today, producing a cumulative price increase of 16.62%<sup>1</sup>

NOVAGOLD

### GLOBAL CENTRAL BANK GOLD RESERVES ARE BACK TO MID-1970s LEVELS

World Gold Council gold reserves chart from 1974-2022



- Central Bank attitudes toward gold changed following the 1997 Asian financial crisis and the 2007-08 financial crisis. Since 2010, central banks have been net buyers of gold
- In August, central banks increased global gold reserves by 77 tons, with noteworthy acquisitions by China, Poland, and Turkey, and no substantial sales reported during the same period<sup>1</sup>
- Central Banks' robust 2023 buying signals a clear shift from prior net selling, highlighting the enduring value of gold as an inflation-hedging safe-haven asset

Data to October 31, 2022 Source: World Gold Council, Bloomberg article from October 7, 2023



#### **NOVAGOLD**

### STRONG INSTITUTIONAL SHAREHOLDER AND MANAGEMENT SUPPORT

The 10 largest shareholders represent almost 70% of shares issued and outstanding<sup>1</sup> Named Executive Officers' ownership has increased to ~2.8 million<sup>2</sup> shares since joining the company

30.5%

all other shareholders

Common shares issued **& outstanding:** 334,181,149³

**Options**<sup>4</sup>: 8,695,067

**PSUs**<sup>4</sup>: 1,605,500

**DSUs**<sup>4</sup>: 287,072

Warrants: None



69.5% top 10 shareholders

#### 25.4% Electrum Strategic Resources LP & affiliates

7.2% Fidelity Management & Research Company

6.7% Paulson & Co. Inc.

6.1% Blackrock Inc.

5.6% First Eagle Investment Management, LLC

4.8% Saudi Public Investment Fund

4.7% Lingotto Investment Management

3.6% Kopernik Global Investors LLC

2.9% The Vanguard Group

2.5% Van Eck Associates Corporation

UPCOMING CATALYSTS FOR THE ULTIMATE COMPANY MAKER

Taking the Donlin Gold project up the value chain

- The recently completed comprehensive work provided valuable information for the Donlin Gold LLC board and its Owners
  - Extensive analysis on project assumptions and inputs
  - Design components for optimization
  - Mine engineering
  - Metallurgy
  - Hydrology
  - Power and infrastructure
- On September 21, 2023, both Barrick Gold and NOVAGOLD attended a workshop in Alaska to review the substantial amount of work completed to date and discuss the next steps for the Donlin Gold project and workplan for the coming years
- Donlin Gold LLC 2024 budget and workplan discussions are underway



### DONLIN GOLD: A TIER-ONE ASSET IN A WORLD-LEADING JURISDICTION

Generational asset with strong, investor-friendly attributes

### SIZE

**39Moz gold** contained in measured and indicated mineral resources'

### **JURISDICTION**

Alaska is a worldleading mining jurisdiction<sup>4</sup> with a well-established tradition of responsible mining

### GRADE

**2.24 g/t Au**<sup>2</sup>, more than double the world average grade<sup>3</sup>

### **PARTNERSHIPS**

**Longstanding partnerships** with Alaska Native Corporations and Barrick Gold

### **EXPLORATION POTENTIAL**

Endowment is contained within three kilometers of an eight- kilometer-long mineralized trend, which itself is located **on less than 5%** of Donlin Gold's land position



# Appendix



### MINERAL RESERVES

Donlin Gold	Tonnage	Grade	Metal content	Attributable to NOVGAOLD
GOLD	kt	g/t Au	koz Au	koz Au
Reserves <sup>1</sup>				
Proven	7,683	2.32	573	287
Probable	497,128	2.08	33,276	16,638
P&P	504,811	2.09	33,849	16,925

- a) These Mineral Reserve estimates have been prepared in accordance with NI 43-101 and the 2014 CIM Definition Standard and S-K 1300, unless otherwise noted.
- b) Rounding as required by reporting guidelines may result in apparent summation differences between tonnes, grade, and contained metal content.
- c) Tonnage and grade measurements are in metric units. Contained gold is reported as troy ounces. Currency is reported as U.S. dollars.

\*Mineral reserves and mineral resources are reported on a 100% basis and on a 50% basis.

NOVAGOLD and Barrick Gold each own 50% of the Donlin Gold project.

Donlin Gold approximate cut-off grades (see Mineral Resources and Reserves Footnotes):

Reserves<sup>1</sup>: 0.57 g/t gold Resources<sup>2</sup>: 0.47 g/t gold

t = metric tonne g/t = grams/tonne oz = troy ounce k = thousand M = million



### MINERAL RESOURCES

Donlin Gold	Tonnage	Grade	Metal content	Attributable to NOVGAOLD
GOLD	kt	g/t Au	koz Au	koz Au
Resources <sup>2</sup> , exclusive of Reserves				
Measured	869	2.23	62	31
Indicated	69,402	2.44	5,435	2,718
M&I	70,271	2.43	5,497	2,749
Inferred	92,216	2.02	5,993	2,997
Resources <sup>2</sup> , inclusive of Reserves				
Measured	7,731	2.52	626	313
Indicated	533,607	2.24	38,380	19,190
M&I	541,337	2.24	39,007	19,503
Inferred	92,216	2.02	5,993	2,997

\*Mineral reserves and mineral resources are reported on a 100% basis and on a 50% basis. NOVAGOLD and Barrick Gold each own 50% of the Donlin Gold project.

Donlin Gold approximate cut-off grades (see Mineral Resources and Reserves Footnotes):

Reserves<sup>1</sup>: 0.57 g/t gold Resources<sup>2</sup>: 0.47 g/t gold

t = metric tonne g/t = grams/tonne oz = troy ounce k = thousand M = million

- a) These Mineral Resource estimates have been prepared in accordance with NI 43-101 and the 2014 CIM Definition Standard and S-K 1300, unless otherwise noted.
- b) Rounding as required by reporting guidelines may result in apparent summation differences between tonnes, grade, and contained metal content
- c) Tonnage and grade measurements are in metric units. Contained gold is reported as troy ounces. Currency is reported as U.S. dollars.



### **DONLIN GOLD**

S-K 1300 Technical Report – Donlin Gold project, Alaska, USA dated November 30, 2021 (100% basis)

Key financial economic & production aata	
Initial capital costs	\$7.4B
Sustaining capital costs over LOM (27 years)	\$1.7B
Average annual gold production	
LOM	1.1Moz
First 5 years	1.5Moz
Economic outcomes at \$1,500/oz gold	
After tax cash flow	\$13.1B
After tax NPV (5%)	\$3.0B
After tax IRR	9.2%
After tax payback	7.3 years

LOM operating costs			
Area	\$/t Processed	\$/t Mined	\$/oz Au
Mine operations	16.70	2.59	278
Processing operations	13.70	2.12	228
Administration	3.49	0.54	58
Land & royalty payments	4.32	0.67	72
<b>Total</b> (differences due to rounding)	38.21	5.90	635

#### Full report available on NOVAGOLD's website here:

https://www.novagold.com/properties/donlin\_gold/technical\_report/



# 2022 DRILL PROGRAM DELIVERED AMONG THE BEST ASSAY RESULTS IN THE GOLD INDUSTRY GLOBALLY

Donlin Gold's largest drill program in 15 years – Top 20 signifiant intervals<sup>1</sup>

- The 141-hole, 42,331m drill program<sup>2</sup> was successfully completed ahead of schedule and under budget
- Multiple high-grade gold intercepts reported from the latest set of assays – reconcile favorably with the resource model as well as further support the global resource estimate and recent modelling concepts

Hole ID	Location	Date Reported	From (m)	To (m)	Length (m)	Grade (g/t Au)
DC22-2068	Divide	11/01/2022	117.52	159.80	42.28	30.68
DC22-2077	Divide	11/01/2022	150.11	199.07	48.96	20.61
DC22-2040	ACMA	07/28/2022	232.95	285.22	52.57	14.63
DC22-2063	Divide	11/01/2022	236.22	297.18	60.96	12.35
DC22-2063	Divide	11/01/2022	162.18	181.92	19.74	34.17
DC22-2056	ACMA	07/28/2022	99.82	173.80	73.98	4.21
DC22-2092	Divide	11/01/2022	116.12	157.31	41.19	6.64
DC22-2063	Divide	07/28/2022	130.04	142.14	12.10	22.15
DC22-2086	Divide	11/01/2022	160.87	170.78	9.91	22.24
DC22-2120	Lewis	11/01/2022	41.86	71.73	29.87	6.96
DC22-2040	ACMA	07/28/2022	197.60	216.25	18.65	10.78
DC22-2067	ACMA	07/28/2022	464.06	508.64	44.58	4.50
DC22-2072	Divide	11/01/2022	140.67	148.61	7.94	24.65
DC22-2056	ACMA	07/28/2022	2.44	13.33	10.89	17.55
DC22-2130	Lewis	01/19/2023	902.45	919.65	17.20	11.11
DC22-2110	Lewis	11/01/2022	157.98	164.53	6.55	28.96
DC22-2081	Divide	11/01/2022	179.90	201.10	21.20	8.73
DC22-2183	Lewis	01/19/2023	62.53	86.80	24.27	7.56
DC22-2177	Lewis	01/19/2023	168.51	197.82	29.31	6.01
DC22-2109	Lewis	11/01/2022	94.22	120.70	26.48	6.65

#### **NOVAGOLD**

## **MANAGEMENT**

<b>Gregory Lang</b> President and CEO	<ul> <li>Former President of Barrick Gold North America</li> <li>40+ years experience building &amp; operating major open-pit and underground mines (Goldstrike, Cortez, Turquoise Ridge, Bald Mountain)</li> <li>Diverse experience in mine operations, project development and evaluations</li> </ul>
<b>David Ottewell</b> VP and Chief Financial Officer	<ul> <li>Former VP and Corporate Controller of Newmont Mining Corporation</li> <li>35+ years of mining industry experience</li> <li>Diverse experience in all facets of financial management, from mine operations to executive corporate financial management of premier gold producers</li> </ul>
<b>Mélanie Hennessey</b> VP, Corporate Communications	<ul> <li>20 years of experience in financial markets, corporate governance, indigenous relations, sustainability, M&amp;A, compensation, risk management, and crisis preparedness and response</li> <li>Held a variety of executive and senior IR &amp; corporate communications positions with Goldcorp, New Gold, and Hecla Mining Company</li> <li>Leading NOVAGOLD's internal and external communications functions</li> </ul>
<b>Ron Rimelman</b> VP, Environment, Health, Safety and Sustainability	<ul> <li>35+ years of environmental experience, managing environmental impact assessments and permitting activities world-wide</li> <li>Leadership role on mine permitting and NEPA evaluations for mine projects in Alaska since 1993</li> <li>President of the American Exploration and Mining Association, 2022</li> </ul>
<b>Richard Williams</b> VP, Engineering and Development	<ul> <li>Led the design and construction of the Pueblo Viejo project in the Dominican Republic</li> <li>40+ years of experience developing and operating major mines (Goldstrike and Mercur)</li> <li>Highly knowledgeable and experienced leader in autoclave technology</li> <li>Member of the American Institute of Mining, Metallurgical, and Petroleum Engineers; CIM</li> </ul>



### **BOARD OF DIRECTORS**

Dr. Thomas Kaplan Chairman	Chairman and CEO of The Electrum Group LLC, a privately held natural resources investment management company that controls a diversified portfolio of precious and base metals assets  Kalidas Madhavpeddi	<ul> <li>President of Azteca Consulting LLC, and director of Glencore plc, Trilogy Metals and Dundee Precious Metals</li> <li>Former CEO of China Moly Corp and former Executive with Phelps Dodge</li> </ul>
Dr. Elaine Dorward-King	<ul> <li>Former Executive VP of Sustainability and External Relations at Newmont Corporation</li> <li>Serves as a director of Sibanye-Stillwater, Kenmare Resources plc, and Nevada Copper</li> </ul> Kevin McArthur	Former CEO of Goldcorp, Glamis Gold, and Tahoe Resources Serves as non-executive director of Royal Gold and First Quantum Minerals
Daniel Muniz Quintanilla	<ul> <li>Executive Chair of Mineral Adularia and Executive Vice Chair of Sunshine Silver</li> <li>Director of Brookfield Infrastrucure Partners, Hudbay Minerals, and Gatos Silver</li> </ul> Dawn Whitaker	Board Chair of Triple Flag Precious Metals Corp Former director of Sierra Metals, Detour Gold, and Kirkland Lake Gold
Dr. Diane Garrett	<ul> <li>President, CEO and director of Hycroft Mining Holding         Corporation</li> <li>Former President and CEO of Nickel Creek Platinum and         Romarco Minerals; and former director of OceanaGold and         Revival Gold</li> </ul> Ethan Schutt	<ul> <li>Executive VP and General Counsel of Bristol Bay Native Corporation; and a Board Trustee of the Alaska Permanent Fund Corporation</li> <li>Former CEO of Alaska Native Resource Development LLC, an Alaska Native Tribal Health Consortium company (ANTHC) and Chief of Staff to ANTHC and Senior Vice President, Land and Energy Development for Cook Inlet Region Inc. (CIRI)</li> </ul>
Greg Lang President and CEO	Former President of Barrick Gold North America     Serves as director of Trilogy Metals  Anthony Walsh	<ul> <li>Former President and CEO of Miramar Mining Corporation, sold to Newmont Mining Corporation in 2007</li> <li>Serves as director of Dundee Precious Metals and Sabina Gold &amp; Silver Corporation</li> </ul>
Hume Kyle	Former Executive VP and CFO of Dundee Precious Metals	



#### **ENDNOTES**

#### SLIDE 3 & 24 – Donlin Gold: A tier-one asset in a world-leading jurisdiction

- Represents 100% of measured and indicated resources, inclusive of mineral reserves, of which 50% is attributable to NOVAGOLD. Donlin Gold is not in production and a construction decision has not been made. For more information see "Cautionary Note Concerning Reserve and Resource Estimates" and "Mineral Reserves & Mineral Resources" tables on slides 2, 25 & 26.
- 2. Represents average grade of measured and indicated mineral resources, inclusive of mineral reserves. See "Cautionary Note Concerning Reserve and Resource Estimates" and "Mineral Reserves & Mineral Resources" tables on slides 2, 25 & 26.
- 3. 2023 average grade of open-pit and underground deposits with gold as primary commodity and over 1 Moz in measured and indicated resources, sourced from S&P Global Market Intelligence.
- Alaska ranks number 11 globally in the Fraser Institute Annual Survey of Mining Companies 2022, Investment Attractiveness Index.

#### SLIDE 4 - Advancing the Donlin Gold project up the value chain

- As per the media release titled "NovaGold Shareholders Overwhelmingly Approve the NovaCopper Spin-Out", dated March 29, 2012.
- 2. As of October 23, 2023.
- 3. As per the media release titled "NOVAGOLD Enters Agreement to Sell Its 50% Stake in Galore Creek to Newmont for up to \$275 Million", dated July 26, 2018.

#### SLIDE 5 – Alaska: Premier Mining Jurisdiction

- Per the US Geological Survey Table 2- https://d9-wret.s3.us-west amazonaws.com/assets/palladium/production/s3fs-public/media/files/myb1-2021-gold-ert.xlsx
- 2. Per the USGS Mineral Commodity Summaries report Table 3- Value of Nonfuel Mineral Production in the United States and Principal Nonfuel Mineral Commodities Produced in 2022
- As of November 25, 2022 Alaska has been allotted over \$2.6 billion from the \$1.2 trillion bipartisan infrastructure bill which was passed in November 2021 per Anchorage Daily News author Riley Rogerson - https://www.adn.com/politics/2022/11/25/a-year-after-its-passage-infrastructure-bill-sends-over-26-billion-to-alaska/
- 4. Per Alaska Miners Association March 2023 report titled "Alaska's Mining Industry".

#### SLIDE 8 - Positioned to become a million-ounce gold producer

- Anticipated annual gold production during full life of mine if put into production as contemplated in the 2021 Technical Report and the S-K-1300 Technical Report. See "Cautionary note concerning Reserve & Resource Estimates" and "Mineral Reserves & Mineral Resources" tables on slides 2, 25 & 26.
- Average of comparison group data of 14 projects based on large (3Moz proven and probable mineral reserves cut off), North/South American gold-focused development projects with >75% projected revenues from gold, as per latest company public filings and websites as of September 2023.

#### SLIDE 9 - Double the global average gold grade

- 2023 average grade of measured and indicated resources, inclusive of mineral reserves, of open pit and underground deposits with gold as primary commodity and over 1Moz in measured and indicated mineral resources, sourced from S&P Global Market Intelligence.
- 2. Represents average grade of measured and indicated mineral resources, inclusive of mineral reserves. See "Cautionary Note Concerning Reserve and Resource Estimates" and "Mineral Reserve and Mineral Resources" tables on slides 2, 25 & 26.

#### SLIDE 10- The next big gold discovery could be at Donlin Gold

- 1. Represents measured and indicated mineral resources previously reported by NOVAGOLD and supported by a past technical report, "Preliminary Assessment, Donlin Creek Gold Project, Alaska, USA", effective September 20, 2006. Represents 100% of measured and indicated mineral resources reported, of which NOVAGOLD's share was 70% in September 2006. Measured resources totaled 20 million tonnes grading 2.56 grams per tonne, and indicated resources totaled 196 million tonnes grading 2.39 grams per tonne. These estimates were not prepared in accordance with S-K 1300. This estimate has been superseded by the estimate contained in the 2021 Technical Report. For current mineral reserves and resources, refer to "Cautionary Note Concerning Reserve & Resource Estimates" and "Mineral Reserves & Mineral Resources" tables on slides 2. 25 & 26.
- 2. Represents 100% of M&I resources, inclusive of mineral reserves, of which 50% is attributable to NOVAGOLD. Donlin Gold is not in production and a construction decision has not been made. For more information see "Cautionary Note Concerning Reserve and Resource Estimates" and "Mineral Reserves & Mineral Resources" tables on slides 2, 25 & 26.
- 3. Represents 100% of inferred mineral resources, of which 50% is attributable to NOVAGOLD. See "Cautionary Note Concerning Reserve and Resource Estimates" and "Mineral Reserves & Mineral Resources" tables on slides 2, 25 & 26. Inferred resources have a great amount of uncertainty as to their existence and as to whether they can be mined legally or economically.

#### SLIDE 16 – Stewarding a robust treasury

- NOVAGOLD sold its 50% ownership of the Galore Creek project to Newmont in 2018. Deferred compensation from the sale of Galore Creek, amounting to \$25 million, was received on July 27, 2023. An additional \$75 million is contingent upon construction approval.
- 2. This presentation may also contain future-oriented financial information ("FOFI") and information which could be considered to be a "financial outlook". Such FOFI or financial outlook was approved by NOVAGOLD's management as of the date of this presentation for the purpose of providing management's reasonable estimate based on the assumptions set forth in such estimates and the information may not be appropriate for other purposes. Management cautions that such FOFI or financial outlook reflects NOVAGOLD's current beliefs and are based on information currently available to NOVAGOLD and on assumptions NOVAGOLD believes are reasonable. Actual results and developments may differ materially from results and developments discussed in the FOFI or financial outlook as they are subject to a number of significant risks and uncertainties. Certain of these risks and uncertainties are beyond NOVAGOLD's control. Consequently, all of the FOFI or financial outlook are qualified by these cautionary statements.



### **ENDNOTES**

#### SLIDE 17 - Extraordinary leverage to gold

1. Donlin Gold estimates as per the 2021 Technical Report and the S-K 1300 Technical Report. All dollar figures are in USD, represent 100% of the project of which NOVAGOLD's share is 50%, and reflect after-tax net present value (at 0% and 5% discount rates) of the Donlin Gold project using the reference date of start of Year -06 as the first year of discounting. Estimated owner's initial capital project development costs of approximately \$348M to be spent prior to the reference date are treated as sunk costs. At a 5% discount rate, the net present value is: (\$1,832M) @ \$1,000 gold; \$202M @1,200 gold; \$1,161M @ \$1,300 gold; \$3,040M @ \$1,500 gold; \$4,887M @ \$1,700 gold; \$7,229M @ \$2,000 gold; and \$11,199M @ \$2,500 gold. The project requires a gold price of approximately \$930 per ounce to break even on an undiscounted cash flow basis and a gold price of approximately \$1,180 per ounce to break even on a 5% discounted basis.

#### SLIDE 19 - Gold equities in inflationary times (1971-1976)

 Per CPI Inflation Calculator and Bureau of Labor Statistics' Consuer Price Index (CPI), established in 1913 - "\$52,000 in 2020 → 2023 | Inflation Calculator." Official Inflation Data, Alioth Finance, 23 Oct. 2023, https://www.officialdata.org/us/inflation/2020?amount=52000

#### SLIDE 20 – Global central bank gold reserves are back to mid-1970s levels

 Per World Gold Council – https://www.gold.org/goldhub/gold-focus/2023/10/central-bank-demand-stillsizzling-in-august

#### SLIDE 22 – Strong institutional shareholder and management support

- 1. Shareholder positions are based on the latest 13-D, 13-F or 13-G filings as of June 30, 2023.
- 2. Per SEC Form 4 filings as of October 3, 2023 for NOVAGOLD's CEO and CFO under the NOVAGOLD Resources Inc. profile at https://www.sec.gov/edgar/search/ and https://www.novagold.com/investors/financials/.
- 3. Market Capitalization based on 334.1 million shares issued and outstanding as of September 26, 2023. NOVAGOLD share price of \$3.71 as of October 24, 2023.
- 4. Common shares issued and outstanding, options, PSUs, and DSUs effective, June 20, 2023. See SEC Form 10-Q filing dated October 3, 2023, for additional information.

#### SLIDES 25 & 26- Mineral reserves and Mineral resources

- Mineral Reserves are reported within the pre-feasibility pit designs, and supported by a mine schedule, featuring variable throughput rates, stockpiling and cut-off optimization. The pit designs are contained within an optimized pit shell based on the following economic and technical parameters: Metal price for gold of \$1,200/oz; reference mining cost of \$2,16/t incremented \$0.0033/t/m with depth from the 220 m elevation (equates to an average mining cost of \$2.64/t), fixed processing cost \$13.78/t processed; sustaining capital of \$1.54/t processed; general and administrative cost of \$3.66/t processed; stockpile rehandle costs of \$0.24/t processed assuming that 45% of mill feed is rehandled; variable metallurgical recoveries by rock type, ranging from 86.7% in shale to 94.2% in intrusive rocks in the Akivik domain; refining and freight charges of \$1.21/oz gold; royalty considerations of 4.5% NSR and \$0.50/t processed; and variable pit slope angles, ranging from 23° to 43°. Mineral Reserves are reported using an optimized block value (BV) based on the following equation: BV = Au grade \* Recovery \* \$1,200/oz royalties & refining costs - process operating costs - G&A cost reported in \$/t. Assuming an average aold recovery of 89.5% the marainal gold cut-off grade would be approximately 0.57 a/t, or the gold grade that would equate to a \$0.001 BV cut-off at these same values. The life-of-mine (LOM) strip ratio is 5.48:1. The assumed LOM throughput rate is 53,500 t/d. These technical and economic parameters are those that were used in the NI 43-101 Technical Report on the Donlin Gold Project, Alaska, USA, effective June 1, 2021 and the S-K 1300 Technical Report on the Donlin Gold Project, Alaska, USA, November 30, 2021.
- Except as noted, Mineral Resources are inclusive of Mineral Reserves. Mineral Resources that are not Mineral Reserves do not have demonstrated economic viability. Inferred Resources are in addition to Measured and Indicated Resources. Inferred Resources have great uncertainty as to their existence and whether they can be mined legally or economically. The cut-off date for the sample database used in the Mineral Resource estimate is 1 November 2009. However, more recent drilling data were used to validate the resource model as remaining current. Mineral Resources are constrained within a conceptual Measured. Indicated and Inferred optimized pit shell using the following assumptions: gold price of \$1,200/oz; variable process cost based on 2.1874 \* (sulphur grade) + 10.6485; administration cost of \$2.29/t; refining, freight & marketing (selling costs) of \$1.85/oz recovered; stockpile rehandle costs of \$0.20/t processed assuming that 45% of mill feed is rehandled; variable royalty rate, based on royalty of 4.5% \* (Au price – selling cost); and a variable metallurgical recovery depending on the host rock type ranging from 86 to 94%. Assuming an average recovery of 89.5% and average S% grade of 1.07, the marginal gold cut-off grade is 0.47 g/t. These technical and economic parameters are those that were used in the Donlin Creek Gold Project Alaska, USA, NI 43-101 Technical Report on Second Updated Feasibility Study, effective November 18, 2011 (as amended January 20, 2012) to establish reasonable prospects of eventual economic extraction. Based on the QP's review of the estimate, there would be no material change to the Mineral Resources if the gold price were updated to \$1,500/oz and other economic parameters were updated to the 2020 parameters used in the Mineral Reserve estimate. As a result, the Mineral Reserve and Mineral Resource estimates shown above remain unchanged from the 2011 estimates contained in the prior technical report. See "Cautionary Note Concerning Reserve & Resource Estimates" on slide 2.



### **ENDNOTES**

#### SLIDE 25 - 2022 drill program consistently delivered among the best assay results in the gold industry globally

- 1. See media release from January 19, 2023 titled "Donlin Gold Announces Final Assay Results For 2022 Drill Program". Significant intervals represent drilled intervals and not necessarily true thickness of mineralization. Except as specifically disclosed in the Jan. 19, 2023 media release, true thickness is unknown at this time. Mineralized intervals meet or exceed 3 meters in length above 1 g/t. A maximum of 4 meters of continuous dilution (< 1 g/t) is permitted.
- 2. Top 20 assay intervals from 2022 drill program as per Table 2 in media release dated January 19, 2023 titled "Donlin Gold Announces Final Assay Results For 2022 Drill Program".

#### **Technical Reports and Qualified Persons**

The documents referenced below provide supporting technical information for the Donlin Gold project.

Project	Qualified Person(s)	Most Recent Disclosure
Donlin Gold	Kirk Hanson, MBA, P.E.	"NI 43-101 Technical Report on the Donlin Gold Project,
	Michael Woloschuk, P.Eng.	Alaska, USA" prepared by Wood Canada Limited,
	Henry Kim, P.Geo.	effective June 1, 2021.
	Wood Canada Limited	"S-K 1300 Technical Report Summary on the Donlin Gold
		project, Alaska USA" dated November 30, 2021.

Paul Chilson, P.E., who is the Manager, Mine Engineering for NOVAGOLD and a "qualified person" under NI 43-101 and S-K 1300, has approved the scientific and technical information contained in this presentation.



# NOVAGOLD

#### **NOVAGOLD RESOURCES INC.**

Suite 1860 – 400 Burrard Street Vancouver BC Canada V6C

3A6 T: 604 669 6227 TF: 1 866 669 6227 F: 604 669 6272

E: info@novagold.com

Mélanie Hennessey
VP, Corporate Communications
melanie.hennessey@novagold.com

TSX, NYSE American: NG | novagold.com

